

### aircom

New Generation M2M Solution in Energy Management

### aircom Water+Gas

Aircom has been designed to read the mechanical meters remotely. It is a compact data collection module that is remote communication-based. By the virtue of its advanced functional features, Aircom provides data to utilities regarding subscribers' consumption profiles and enables utilities to collect-analyze data for their future investments. Aircom's safety level is high as it has magnetic trick-proof. Aircom has a system that detects displaces, so it does not allow fraudulent usage. It can hold consumption data and penalty cases in its memory for 32 months. By virtue of its simplified installation and configuration; utilities' operations become easier and more effective. Reading issues of utilities get eliminated with Aircom's remote reading functionality. By having high protection class (IP 68), it is not affected by any external conditions (humidity, rain, mud, sunlight, etc.) and it gives continuous service to the utilities. Aircom also has been certified with ATEX against the risk of explosion in inflammable environments. Aircom provides accurate solutions to read the meters installed at locations that are hard to access. It saves the utilities on reading staff costs. It serves the utilities with its full functions for up to 10 years, by having a high-capacity battery without the need for any external power supply.

### aircom's Functions

#### Peak and Over Consumption



It indicates the top 5 consumption levels in a selected time range. It gives out warnings when the consumption is below or above an elected threshold value.





NB-IoT Aircom indicates subscribers' consumption profiles by flow rate-based consumption analysis.



#### Reverse Consumption



It gives a warning in the case of a reverse consumption on the meter.



#### Mechanical Index



It indicates the value of the meter's current mechanical index.

#### Hourly Records



All data is registered by NB-IoT Aircom at specified time periods of hourly/monthly/ annually.



#### Intervention Detection

It gives warnings in the case of any external intervention and manipulation.



#### Flowrate, Operation Duration

It gives flow rate values of the meter and reports interval based information.



#### Availability

With the help of a pulse output Aircom is mountable on all gas and water meters.





NFC is used for service and installation procedures. Matching up with the meter, performing operational functions, making basic checks, updates in the field and data transmission even if there is no power on module.





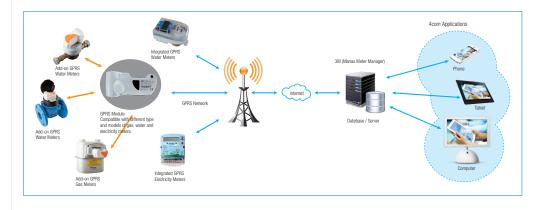
### aircom GPRS

SPRS technology, General Packet Radio Service, provides the basic GSM upgrade technology used to provide packet data at up to 172 kbps.

Use of GSM, GPRS and Internet is a promising and emerging approach in design of metering applications involving remote data access. Such applications cover wide areas that involve utilities and customer services etc. Successful use of GPRS, available over GSM network, can be found in many M2M applications.

GPRS technology brings a number of benefits for users and network operators a like over the basic GSM system. It was widely deployed to provide a realistic data capability via cellular telecommunications technology.

Simchip is also available, simchip is used in Aircom which has longer product life time and is more suitable for tough field conditions. This work is carried out on the platform of M2M.







### aircom's LoRa

> LoRa module can be used in communicating for long distance. There is also BLE module for short distance.

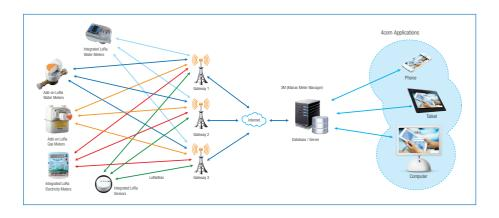
#### LoRa

LoRa RF modulation and LoraWAN protocol is used for WAN communication.LoRa is the physical layer or the wireless modulation utilized to create the long range communication link. LoRaWAN defi nes the communication protocol and system architecture for the network while the LoRa physical layer enables the long-range communication link. The protocol and network architecture have the most infl uence in determining the battery lifetime of a node, the network capacity, the quality of service, the security, and the variety of applications served by the network. LoRaWAN provides Adaptive Data Rate (ADR) method can accommodate changes in the network infrastructure and support varying path loss. To maximize both battery life of end devices and overall network capacity, the LoRa network infrastructure manages the data rate and RF output for each end-device individually by implementing ADR.

#### Bluetooth Low Energy (BLE)

Bluetooth Low Energy (BLE) is used for NAN communication. Bluetooth LE is provide low power local communication to read modules data and also device fi rmware can be upgraded by using BLE communication. It is widely applicable to use for service and installation operations.









#### Aircom Sizes

### Size (mm)

0120 (11111)		
Α	121,5	
В	61	
С	60	
D	29	







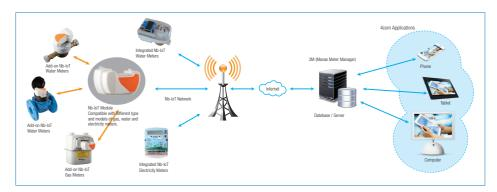
### aircom's NB-IoT

NarrowBand IoT (NB-IoT) is a Low Power Wide Area Network (LPWAN) radio technology standard developed to enable a wide range of devices and services to be connected using cellular telecommunications bands. NB-IoT is a narrowband radio technology designed for the Internet of Things (IoT). Aircom provides direct internet connection via cellular based station thanks to NB-IoT technology. All measured and calculated data are stored in Aircom's internal memory and send to server system via internet.

#### > NB-IoT provides:

- · Low power
- · Low cost
- · Extended coverage
- · Long battery life
- · Enabling a large number of connected devices

Simchip is also available, sim chip is used in Aircom which has longer product life time and is more suitable for tough field conditions. This work is carried out on the platform of M2M.



GSM operators used for NB-IoT aircom

Turkey-Turkcell, Vodafone, TurkTelekom/Spain - Telefonica/Egypt - Vodafone/

Dubai - Etisalat / Saudi Arabia - STC / Oman- Oman Tel

Note: Tested with Ericsson and Huawei infrastructures.

#### > NB-IoT properties:

	aircom NB-IoT+	aircom NB-IoT	
One message a day	10+ Years		
Battery Type		Lithium C Size	
NB-IoT	B1, B2, B3, B4, B5, B8, B12, B13, B18, B19, B20, B25, B26, B28, B66, B85	B1, B2, B3, B4, B5, B8, B12, B13, B18 B19, B20, B25, B26, B28, B66, B85	
2G	B2, B3, B5, B8	-	
ChipSim		DFN8 (ETSİ MFF2)	
NBIoT Version		3GPP Rel 14 Cat NB2	
Operating Temperature		-25°C / +55°C	
	IP	68	
NBIoT	Firmware over-the-air (FOTA) update using delta upgrade techniques.		
Firmware Update Application	Application over-the-air update will be available soon.		
NFC	NFC ISO 15693 / Android NFC Application will be available soon.		
	avai	lable	
	available		
	~230 gr		
	NB-IoT 2G  NBIoT Application	NB-IoT	



Thanks to our R&D department, New aircom Generation will be using the most accurate reading measurement coil developed especially for reading ltron meters.

Correct measurement, correct communication, correct analysis

# aircom Properties


Battery Life (one message a day)	GPRS	7+ Years	
	LoRa	10+ Years	
BatteryType		Lithium C/ A/ AA Size	
Frequency	GPRS	850-900-1800-1900 MHz	
	LoRa	433-868 MHz	
Operating Temperature		-10°C / +50°C	
Protection Class		IP68	
Magnetic Detection		available	
Removal Detection		available	
Weight	Aircom	~230 gr	
	Aircom Mini	~135 gr	

#### **Aircom Sizes**

Size (mm)	
A	121,5
В	61
С	60
D	29

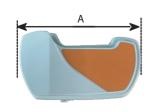







#### **Aircom Mini Sizes**

Size (mm)	
A	92,4
В	59
С	51
D	32







### aircom Installation Guide for Water Meter

### aircom for water meters



Aircom package.



Aircom package includes a plastic screw and a penalty seal.



First of all, the plastic piece should be unscrewed from the meter as shown above.



Place the Aircom onto the meter as it's tabs fit to the meter



Tighten the provided plastic screw at a level that ensures Aircom is still.

Place the penalty seal in the slot which is on the Aircom. The installation is completed.

Approach the penalty seal (magnet) to the slot as shown. Wait for  $\frac{5}{2}$  seconds. Check the software to confirm that the required data has been transmitted to it. Then update necessary data on the software. It will be explained on the Meter Software Set Up Leaflet.

<sup>\*</sup> The above shown installation steps are applicable to any meter size.

### aircom Installation Guide for Water Meter

### aircom for gas meters





Tighten the provided plastic screw at a level that ensures Aircom is

Place the penalty seal in the slot which is on the Aircom. The installation is completed.

Approach the penalty seal (magnet) to the slot as shown.

Wait for 5 seconds. Check the software to confirm that the required data has been transmitted to it. Then update necessary data on the software. It will be explained on the Meter Software Set Up Leaflet.



Place the Aircom onto the meter as it's tabs fit to the meter.\*



Tighten the provided plastic screw at a level that ensures Aircom is

Tighten the provided plastic screw at a level that ensures Aircom is still

Approach the penalty seal (magnet) to the slot as shown.

Wait for  $\frac{5}{2}$  seconds. Check the software to confirm that the required data has been transmitted to it. Then update necessary data on the software. It will be explained on the Meter Software Set Up Leaflet.

<sup>\*</sup> The above shown installation steps are applicable to any meter size.

### **3M** (Manas Meter Manager)

- > Enables us to collect data from all devices (Water, Gas, Electricity, Heat) on site coded with Java
- > Dynamic analyzes of collected meter data
- > Ability to send alarms to users via text message and e-mail
- > Ability to work as Cloud service or Private Server
- > System is compatible of communicating with most of the known auxiliary interfaces (MBUS, TCP/IP, GPRS, RS232 etc.) NB-IoT, LoRa
- > The system runs on all Operating system (Windows, Linux etc.)

### Common Criteria

- > EAL3 certifi cate for security functions
- > Insfrastructure is suitable for big data. It is supported with Mongo DB
- > The system can manage LoRa private network(module, gateway).
- > Layered structure(listener, database, analyze, web service)





## **4Com** Web Application Features

- > Coded with PHP
- > Database support of Oracle, Mysql and Postgre SQL
- > User Friendly and Responsive Thema
- > Ability to demonstrate meters with their geographical locations
- > GUI based and web systems architecture.
- > Fully modular and parametric.
- > Multilingual application. Turkish, English and Arabic, Greek versions are currently available.
- > Provides security by utilizing user groups, roles and comprehensive authorization mechanism
- > The system operates on all browsers (IE, Chrome, Opera etc.)
- > Uses IReport system
- > SPICE Level 2 Certificate
- > Supported Mobile Applications(IOS & Android)



## Mobile Application

- > All type meters are supported.
- > Hourly / Daily / Monthly consumptions could be followed.
- > Quality of Signal.
- > Open Close Valve order could be sent remotely to the meters that have open close mechanizm.
- > The alarms could be displayed.





